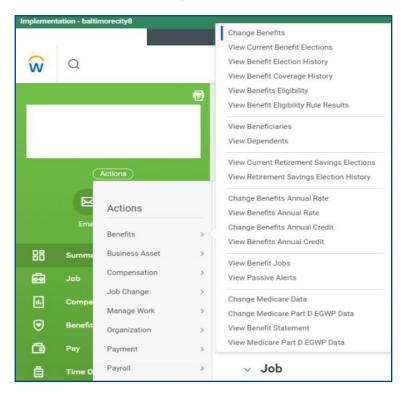
Retiree Benefits Partner can change benefits of a retiree if necessary.

## CHANGE BENEFITS FOR RETIREES WITH LIFE EVENTS

Retirees that have life events (i.e., birth, death, marriage, divorce, etc.) will need to have their benefits updated in Workday.

## From the home page:

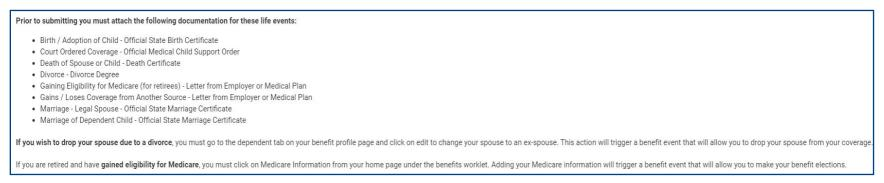
- 1. Enter the retiree's name in the search field.
- 2. Click on Actions under the retiree's name.
- 3. Click on Benefits > Change Benefits.



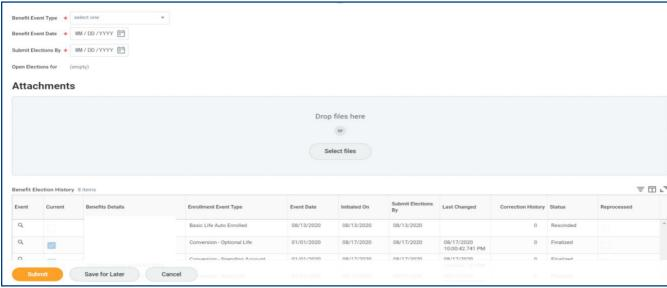




4. Select Pension Contribution Change (this would be for Pension Plan enrollment; the other ones would say either select 401(a) Contribution Change, select DCP Pre-Tax 457(b) Contribution Change, or select DCP Roth 457(b) Contribution Change)



- The Other forms would be:
  - 401 (a) Contribution Change
  - Pre-Tax 457 (b) Contribution Change
  - Roth 457 (b) Contribution Change
- 6. Enter Benefit Event Date (This is the date where deduction should begin)





<u>Note</u>: submit elections box is not relevant for retirement plan elections since our members are not making the elections themselves in Workday



- 7. Click on Open to enter the Benefit Elections
- 8. Click on Let's Get Started
- 9. Click on Enroll for Pension
- 10. Select the appropriate Pension Plan (or 401(a)/DCP Plan)



<u>Note</u>: Retiree Partners can enroll members in plans they have been granted security access to enroll a member in the respective retirement plan. If a retiree should be enrolled in a DCP Plan, please refer to the plans listed below:

## DCP Plans:

- Enroll in Pre-Tax 457 (b) OR
- Enroll in Roth 457 (b)
- 11. Input the Percentage (or Contribution Amount for DCP/457(b) plans)
- 12. Click Review and sign
- 13. Click submit

## STILL HAVE QUESTIONS ABOUT WORKDAY

For additional support and questions about Workday please email Workday.Baltimorecity.gov.



